Quick statisticsSurvey 521928 'CAS Module Epidemiologic Statistic: Evaluation'

Results

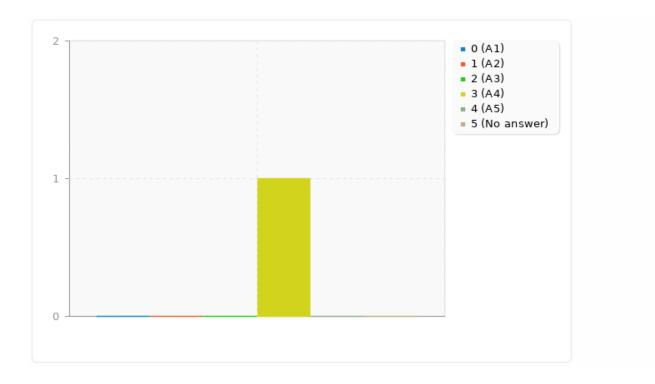
Survey 521928

| Number of records in this query: | 1 |
|----------------------------------|---------|
| Total records in survey: | 1 |
| Percentage of total: | 100.00% |

Summary for statements(SQ001)[The course objectives were clearly stated]

| Answer | Count | Percentage |
|------------------------|-------|------------|
| Strongly Disagree (A1) | 0 | 0.00% |
| Disagree (A2) | 0 | 0.00% |
| Neutral (A3) | 0 | 0.00% |
| Agree (A4) | 1 | 100.00% |
| Strongly Agree (A5) | 0 | 0.00% |
| No answer | 0 | 0.00% |

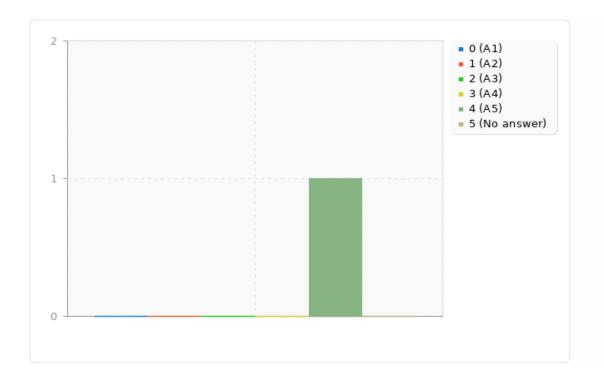
Summary for statements(SQ001)[The course objectives were clearly stated]



Summary for statements(SQ002)[The course objectives were clearly stated]

| Answer | Count | Percentage |
|------------------------|-------|------------|
| Strongly Disagree (A1) | 0 | 0.00% |
| Disagree (A2) | 0 | 0.00% |
| Neutral (A3) | 0 | 0.00% |
| Agree (A4) | 0 | 0.00% |
| Strongly Agree (A5) | 1 | 100.00% |
| No answer | 0 | 0.00% |

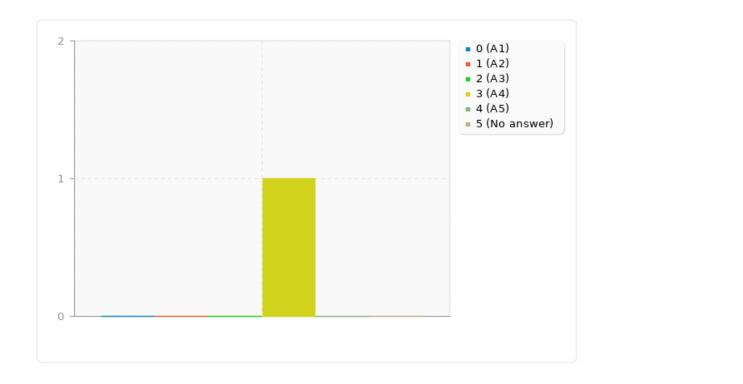
Summary for statements(SQ002)[The course objectives were clearly stated]



Summary for statements(SQ003)[The course met its stated objectives]

| Answer | Count | Percentage |
|------------------------|-------|------------|
| Strongly Disagree (A1) | 0 | 0.00% |
| Disagree (A2) | 0 | 0.00% |
| Neutral (A3) | 0 | 0.00% |
| Agree (A4) | 1 | 100.00% |
| Strongly Agree (A5) | 0 | 0.00% |
| No answer | 0 | 0.00% |

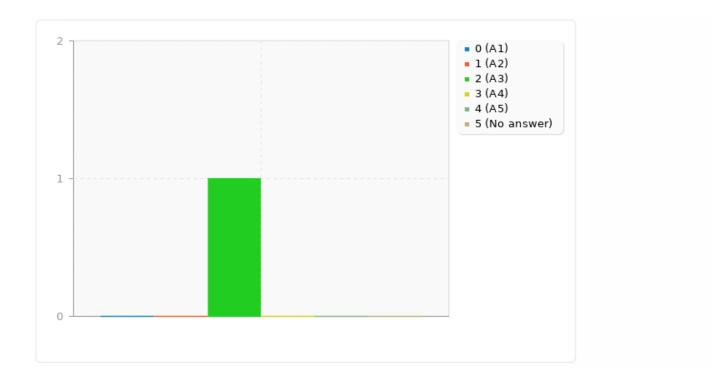
Summary for statements(SQ003)[The course met its stated objectives]



Summary for statements(SQ004)[The course was well-structured]

| Answer | Count | Percentage |
|------------------------|-------|------------|
| Strongly Disagree (A1) | 0 | 0.00% |
| Disagree (A2) | 0 | 0.00% |
| Neutral (A3) | 1 | 100.00% |
| Agree (A4) | 0 | 0.00% |
| Strongly Agree (A5) | 0 | 0.00% |
| No answer | 0 | 0.00% |


Summary for statements(SQ004)[The course was well-structured]



Summary for statements(SQ005)[The lecturer demonstrated a thorough knowledge of the subject matter]

| Answer | Count | Percentage |
|------------------------|-------|------------|
| Strongly Disagree (A1) | 0 | 0.00% |
| Disagree (A2) | 0 | 0.00% |
| Neutral (A3) | 0 | 0.00% |
| Agree (A4) | 1 | 100.00% |
| Strongly Agree (A5) | 0 | 0.00% |
| No answer | 0 | 0.00% |

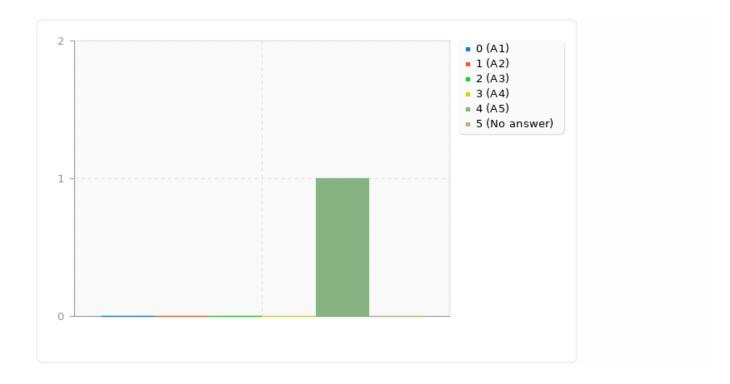
Summary for statements(SQ005)[The lecturer demonstrated a thorough knowledge of the subject matter]



Summary for statements(SQ006)[Overall, the lecturer explained the content well]

| Answer | Count | Percentage |
|------------------------|-------|------------|
| Strongly Disagree (A1) | 0 | 0.00% |
| Disagree (A2) | 0 | 0.00% |
| Neutral (A3) | 0 | 0.00% |
| Agree (A4) | 0 | 0.00% |
| Strongly Agree (A5) | 1 | 100.00% |
| No answer | 0 | 0.00% |

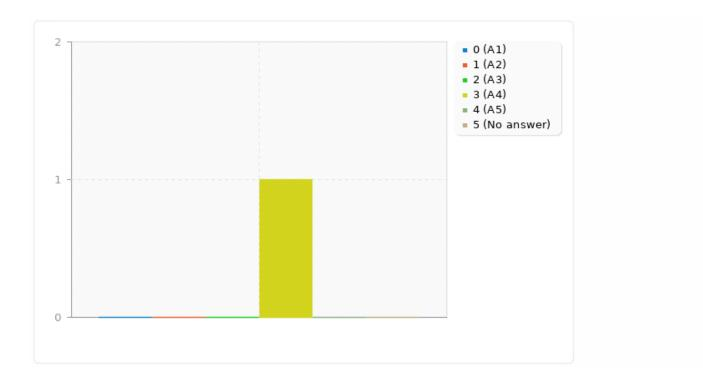
Summary for statements(SQ006)[Overall, the lecturer explained the content well]



Summary for statements(SQ007)[The lecturer had good teaching skills]

| Answer | Count | Percentage |
|------------------------|-------|------------|
| Strongly Disagree (A1) | 0 | 0.00% |
| Disagree (A2) | 0 | 0.00% |
| Neutral (A3) | 0 | 0.00% |
| Agree (A4) | 1 | 100.00% |
| Strongly Agree (A5) | 0 | 0.00% |
| No answer | 0 | 0.00% |

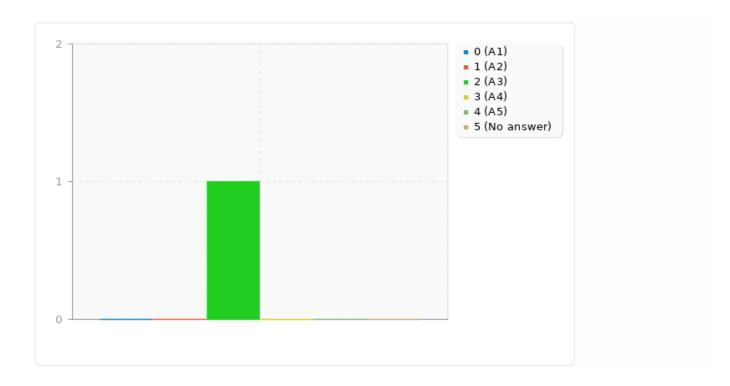
Summary for statements(SQ007)[The lecturer had good teaching skills]



Summary for statements(SQ008)[The course was well-documented (handouts, readings, and links)]

| Answer | Count | Percentage |
|------------------------|-------|------------|
| Strongly Disagree (A1) | 0 | 0.00% |
| Disagree (A2) | 0 | 0.00% |
| Neutral (A3) | 1 | 100.00% |
| Agree (A4) | 0 | 0.00% |
| Strongly Agree (A5) | 0 | 0.00% |
| No answer | 0 | 0.00% |

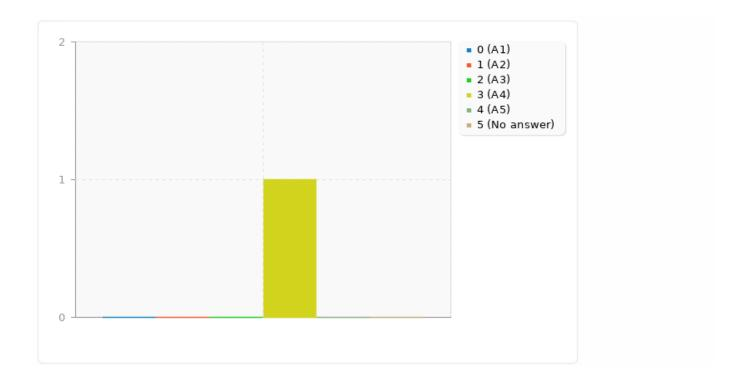
Summary for statements(SQ008)[The course was well-documented (handouts, readings, and links)]



Summary for statements(SQ009)[The course offered students many opportunities to actively engage in class]

| Answer | Count | Percentage |
|------------------------|-------|------------|
| Strongly Disagree (A1) | 0 | 0.00% |
| Disagree (A2) | 0 | 0.00% |
| Neutral (A3) | 0 | 0.00% |
| Agree (A4) | 1 | 100.00% |
| Strongly Agree (A5) | 0 | 0.00% |
| No answer | 0 | 0.00% |

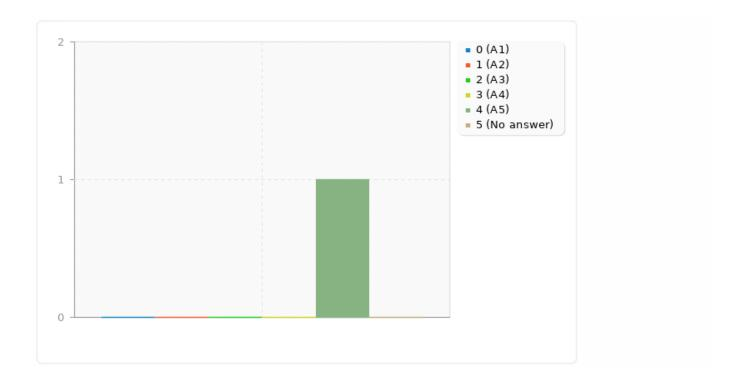
Summary for statements(SQ009)[The course offered students many opportunities to actively engage in class]



Summary for statements(SQ010)[The group was highly engaged]

| Answer | Count | Percentage |
|------------------------|-------|------------|
| Strongly Disagree (A1) | 0 | 0.00% |
| Disagree (A2) | 0 | 0.00% |
| Neutral (A3) | 0 | 0.00% |
| Agree (A4) | 0 | 0.00% |
| Strongly Agree (A5) | 1 | 100.00% |
| No answer | 0 | 0.00% |

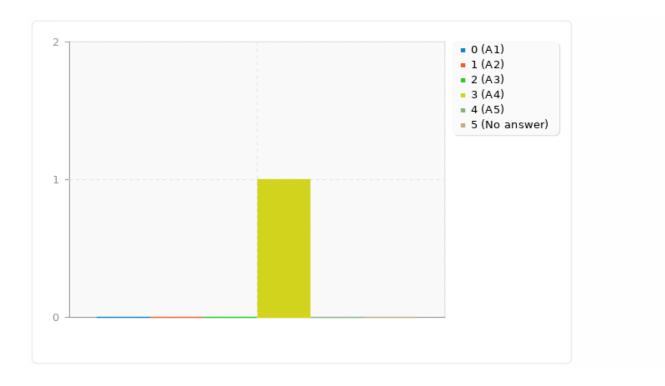
Summary for statements(SQ010)[The group was highly engaged]



Summary for statements(SQ011)[The lecturer gave helpful feedback]

| Answer | Count | Percentage |
|------------------------|-------|------------|
| Strongly Disagree (A1) | 0 | 0.00% |
| Disagree (A2) | 0 | 0.00% |
| Neutral (A3) | 0 | 0.00% |
| Agree (A4) | 1 | 100.00% |
| Strongly Agree (A5) | 0 | 0.00% |
| No answer | 0 | 0.00% |

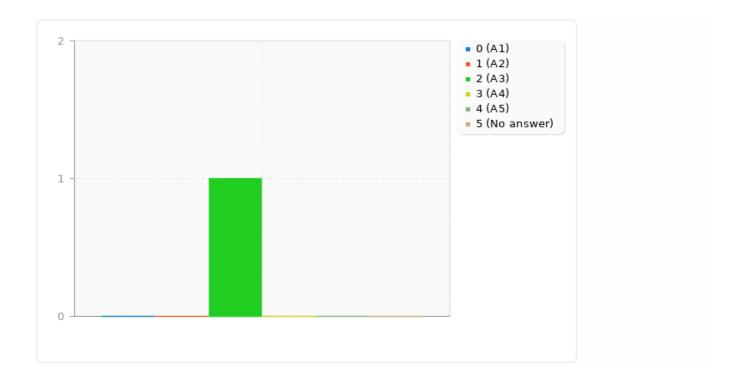
Summary for statements(SQ011)[The lecturer gave helpful feedback]



Summary for statements(SQ012)[The lecturer meaningfully drew on the professional expertise and experience of the students]

| Answer | Count | Percentage |
|------------------------|-------|------------|
| Strongly Disagree (A1) | 0 | 0.00% |
| Disagree (A2) | 0 | 0.00% |
| Neutral (A3) | 1 | 100.00% |
| Agree (A4) | 0 | 0.00% |
| Strongly Agree (A5) | 0 | 0.00% |
| No answer | 0 | 0.00% |

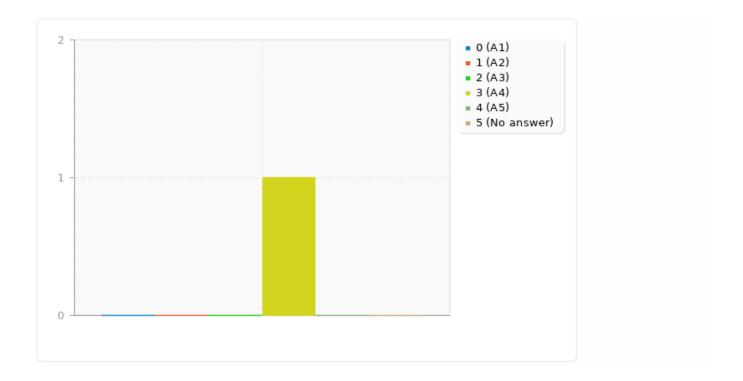
Summary for statements(SQ012)[The lecturer meaningfully drew on the professional expertise and experience of the students]



Summary for statements(SQ013)[The atmosphere during the course was pleasant]

| Answer | Count | Percentage |
|------------------------|-------|------------|
| Strongly Disagree (A1) | 0 | 0.00% |
| Disagree (A2) | 0 | 0.00% |
| Neutral (A3) | 0 | 0.00% |
| Agree (A4) | 1 | 100.00% |
| Strongly Agree (A5) | 0 | 0.00% |
| No answer | 0 | 0.00% |

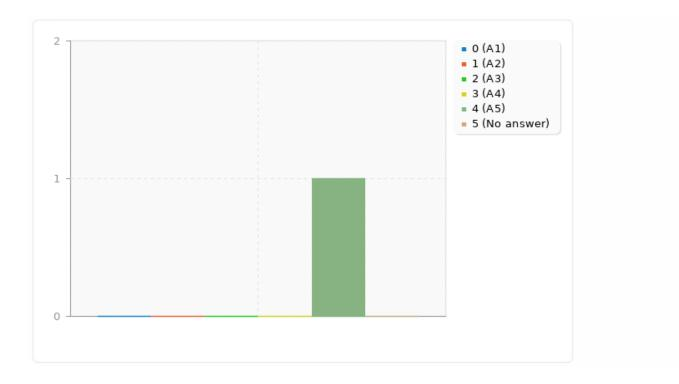
Summary for statements(SQ013)[The atmosphere during the course was pleasant]



Summary for statements(SQ014)[The course gave students opportunities to network]

| Answer | Count | Percentage |
|------------------------|-------|------------|
| Strongly Disagree (A1) | 0 | 0.00% |
| Disagree (A2) | 0 | 0.00% |
| Neutral (A3) | 0 | 0.00% |
| Agree (A4) | 0 | 0.00% |
| Strongly Agree (A5) | 1 | 100.00% |
| No answer | 0 | 0.00% |

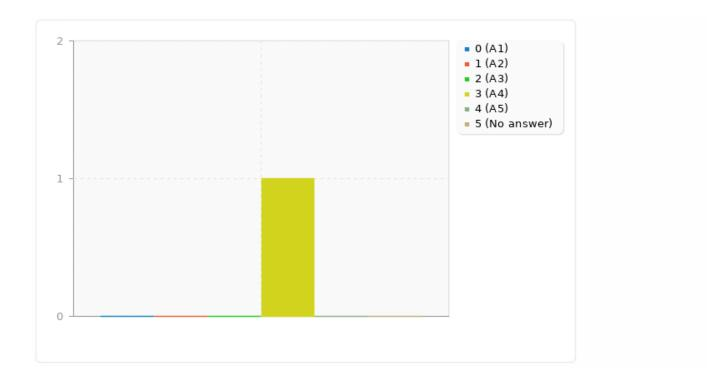
Summary for statements(SQ014)[The course gave students opportunities to network]



Summary for statements(SQ015)[The time (number of hours) required for independent study outside the classroom (preparatory mission, proof of achievement, etc.) was appropriate]

| Answer | Count | Percentage |
|------------------------|-------|------------|
| Strongly Disagree (A1) | 0 | 0.00% |
| Disagree (A2) | 0 | 0.00% |
| Neutral (A3) | 0 | 0.00% |
| Agree (A4) | 1 | 100.00% |
| Strongly Agree (A5) | 0 | 0.00% |
| No answer | 0 | 0.00% |

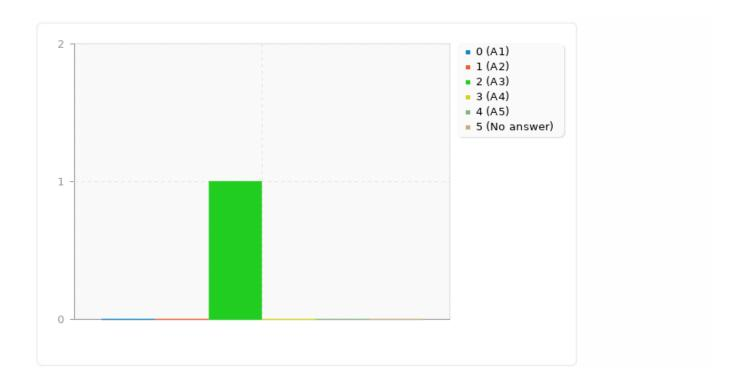
Summary for statements(SQ015)[The time (number of hours) required for independent study outside the classroom (preparatory mission, proof of achievement, etc.) was appropriate]



Summary for statements(SQ016)[The course was well-organized (location, breaks, my timetable...)]

| Answer | Count | Percentage |
|------------------------|-------|------------|
| Strongly Disagree (A1) | 0 | 0.00% |
| Disagree (A2) | 0 | 0.00% |
| Neutral (A3) | 1 | 100.00% |
| Agree (A4) | 0 | 0.00% |
| Strongly Agree (A5) | 0 | 0.00% |
| No answer | 0 | 0.00% |


Summary for statements(SQ016)[The course was well-organized (location, breaks, my timetable...)]



Summary for statements(SQ017)[The overall quality of this course was good]

| Answer | Count | Percentage |
|------------------------|-------|------------|
| Strongly Disagree (A1) | 0 | 0.00% |
| Disagree (A2) | 0 | 0.00% |
| Neutral (A3) | 0 | 0.00% |
| Agree (A4) | 1 | 100.00% |
| Strongly Agree (A5) | 0 | 0.00% |
| No answer | 0 | 0.00% |

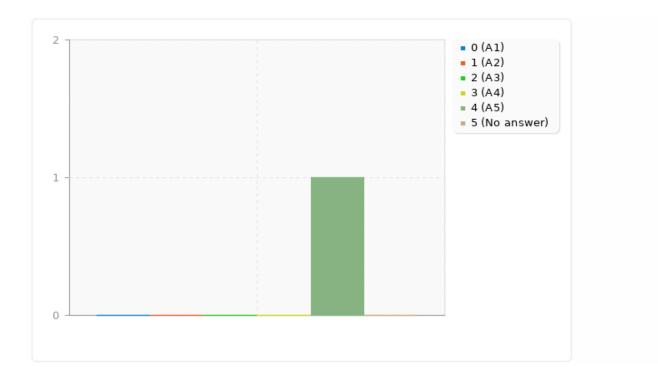
Summary for statements(SQ017)[The overall quality of this course was good]



Summary for statements(SQ018)[I would recommend this course to other students a]

| Answer | Count | Percentage |
|------------------------|-------|------------|
| Strongly Disagree (A1) | 0 | 0.00% |
| Disagree (A2) | 0 | 0.00% |
| Neutral (A3) | 0 | 0.00% |
| Agree (A4) | 0 | 0.00% |
| Strongly Agree (A5) | 1 | 100.00% |
| No answer | 0 | 0.00% |

Summary for statements(SQ018)[I would recommend this course to other students a]



Summary for statement(SQ001)[The course helped me to increase my knowledge]

| Answer | Count | Percentage |
|------------------------|-------|------------|
| Strongly Disagree (A2) | 0 | 0.00% |
| Disagree (A3) | 0 | 0.00% |
| Neutral (A4) | 0 | 0.00% |
| Agree (A5) | 0 | 0.00% |
| Strongly Agree (A6) | 1 | 100.00% |
| No answer | 0 | 0.00% |

Summary for statement(SQ001)[The course helped me to increase my knowledge]

